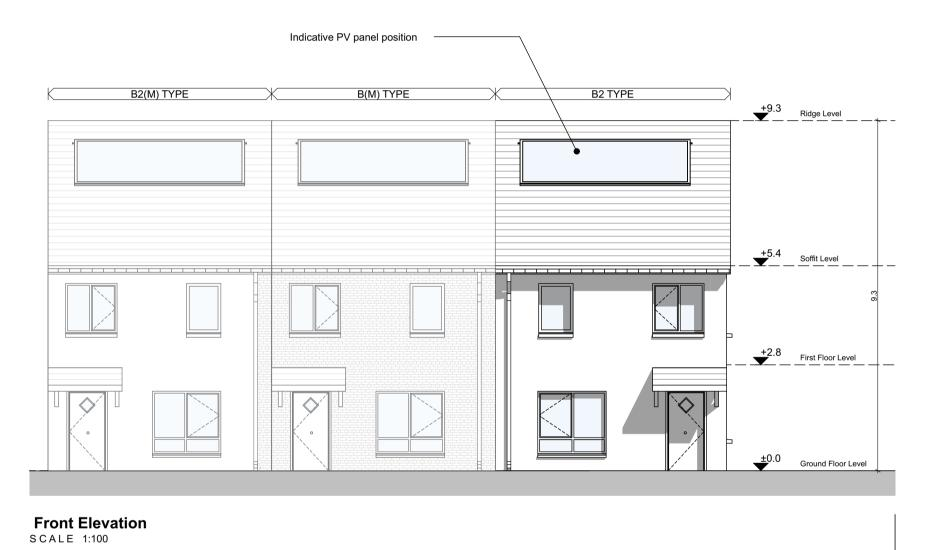
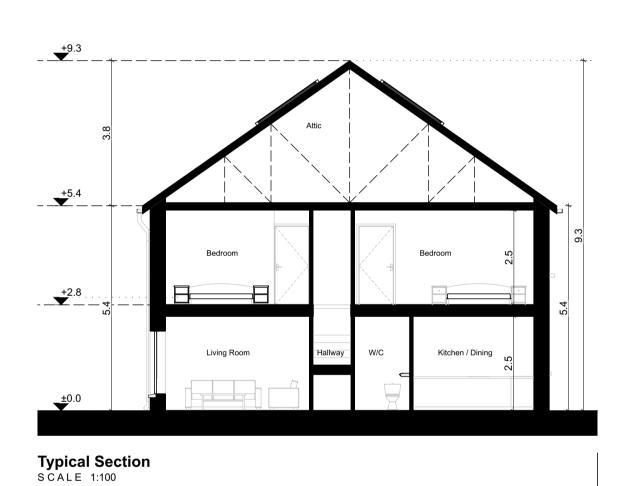


Ground Floor Plan SCALE 1:100

First Floor Plan

Roof Plan SCALE 1:100





House Type - HB2 - Gross Internal Area			
Area Type	Proposed Area	DoHPCLG Area Min.	
Ground Floor	54.5 m <sup>2</sup>		
First Floor	$54.5 \text{ m}^2$		
Grand Total	109.0 m <sup>2</sup>	92.0 m <sup>2</sup>	

Grand Total	109.0111	92.0 111		
House Type - HB2 - Space Provision & Room Sizes				
Area Type	Proposed Area	DoHPCLG Area Min.		
-	-			
Aggregate Bedroom Area	32.1 m <sup>2</sup>	32.0 m <sup>2</sup>		
Aggregate Living Area	34.5 m <sup>2</sup>	34.0 m <sup>2</sup>		
Main Living Area	15.5 m <sup>2</sup>	13.0 m <sup>2</sup>		

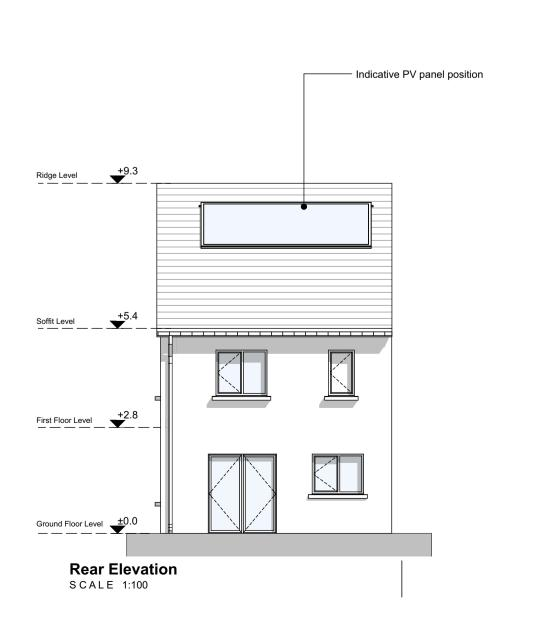
House Type - HB2 - Storage Provision				
Area Type	Proposed Area	DoHPCLG Area Min.		
Storage	5.3 m <sup>2</sup>	5.0 m <sup>2</sup>		
Refer to Site Plan for: - Finished floor levels to survey datum				

 Orientation - Handing of type for each unit

Unit Number: 08, 11, 14, 22, 25, 31, 34, 37, 44, 47, 50, 53, 56, 59, 66

First Floor Level +2. Ground Floor Level ±0.0 Side Elevation SCALE 1:100

Ridge Level +9.3



## Notes

Do not scale from this drawing.

Use figured dimensions only.

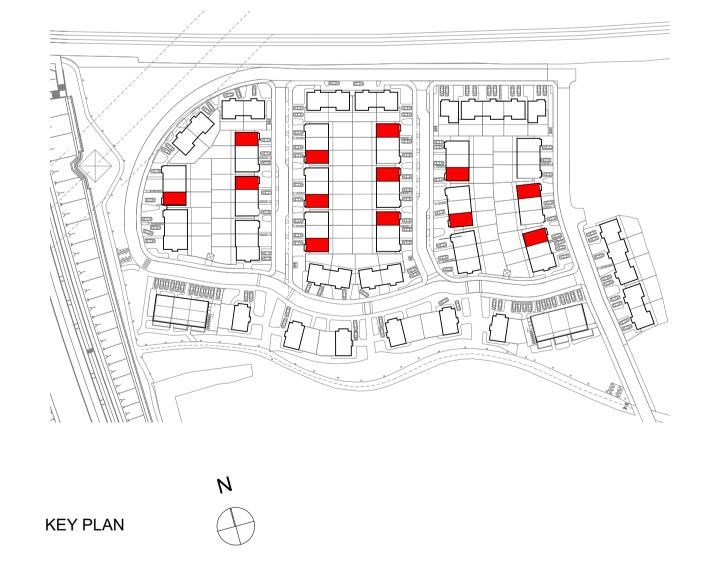
All errors and omissions to be reported to the Architect. This drawing is to be read in conjunction with relevant consultant's drawings.

All dimensions are in millimetres and all levels are in meters to match Datums unless otherwise noted.

This drawing is for planning purposes only and not for construction.

This drawing or design may not be reproduced without permission.

NOTES	S ON FINISHES:	
ROOF	:	TO BE FINISHED IN SLATE OR CONCRETE ROOF TILES IN SELECTED COLOUR OR SIMILAR APPROVED
WALLS	S:	SELECTED CLAY BRICKWORK WHERE INDICATED OTHERWISE SELECTED SELF-COLOURED RENDER
JOINE	RY:	ALL WINDOWS AND DOORS, FRAMES AND LEAFS TO BE ALUMINIUM POWDER COATED TO APPROVED COLOUR OR UPVC OR PAINTED TIMBER TO APPROVED COLOUR. OBSCURE GLAZING WHERE INDICATED TO SENSITIVE
WINDO	OWS.	
RAINW	VATER GOODS:	GUTTERS, DOWNPIPES AND FIXINGS TO BE uPVC OR ALUMINIUM POWDER COATED TO SELECTED COLOUR TO MATCH ROOF SLATES.
PV PAI	NELS:	INDICATIVE PV PANEL POSITION, FINAL PV PANEL POSITION DEPENDS ON HOUSE ORIENTATION. THE PV PANELS INDICATED ARE A PROVISIONAL OPTION TO SATISFY RENEWABLE ENERGY REQUIREMENTS OF BUILDING REGULATIONS PART L. PV PANELS MAY BE OMITTED IN FAVOUR OF ALTERNATIVE RENEWABLE ENERGY OPTIONS.



DELPHI **Planning Application** ARCHITECTURE + PLANNING DELPHI ARCHITECTS + PLANNERS I 13 SEAPOINT BUILDING, 44/45 CLONTARF ROAD, CLONTARF, DUBLIN 3 | PH: 01 2447638 | EMAIL: info@delphibuild.com | WEB: www.delphibuild.com

Layout ID: HT05 House Type HB2 End Terrace-Project: Barnhill

HIS DRAWING TO BE READ IN CONJUNCTION WITH RELEVANT CONSULTANTS DRAWINGS - NOTIFY ARCHITECTS OF ANY DISCREPANCIES - CHECK DIMENSIONS ON-SITE - USE FIGURE DIMENSIONS ONLY - COPYRIGHT RESERVED FOR DAVEY & SMITH ARCHITECTS LTD.

Drawing Name: Floor Plans, Section, Elevations